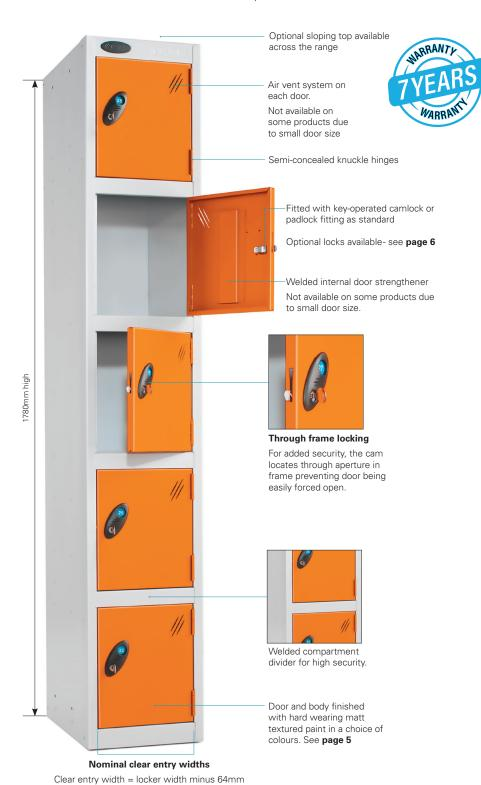
Standard Steel Lockers

Our steel lockers are a great way to provide durable personal storage in schools, factories and offices and dry areas in sport centres and gyms. Our metal lockers are designed to withstand regular use and resist daily wear and tear making them ideal for use in busy environments.

An array of lock options (see page 5), colours (see page 4), compartment configurations and accessories, including support frames, sloping tops and integrated bench seating, are also available for all lockers, offering a unique, customisable installation for your premises.

Manufactured in the UK, our factory operates quality systems in accordance with the latest ISO standards and NEBOSH regulations.

Lockers have been tested and conform to the requirements of the British Standard for Clothes Lockers BS 4680: 1996 'Standard Duty'.





MEETS BS 4680: 1996

excluding size specification





All painted components are protected with a powder coating which incorporates ActiveCoat anti-bacterial technology.

ActiveCoat has been tested by an Internationally recognised microbiological testing laboratory for antibacterial performance, against the most widely encountered and problematic organisms including the MRSA Super bug and E-coli. These micro-organisms suffered a 99.9% reduction in population.





Nesting

Lockers can be supplied as nested units with lockers of the same overall dimensions, sharing common side panels, manufactured and supplied fitted together. Locker nesting makes efficiencies in manufacture, delivery, installation and space utilisation.

Important note regarding locker installations

Wherever possible lockers should be secured to ensure stability. Single lockers should ideally be fixed back to a wall. Runs of lockers should be fixed together side-to-side and either fixed back to a wall or fixed back-to-back to another run of lockers.

Full Height Lockers



1 compartment
Fixed top shelf with double coat hook.

| Height - 1780mm* | | | | |
|------------------|----------|--|--|--|
| Width mm | Depth mm | | | |
| 305 | 305 | | | |
| 305 | 380 | | | |
| 305 | 460 | | | |
| 380 | 380 | | | |
| 380 | 460 | | | |
| 460 | 460 | | | |



2 compartmentDouble coat hook per compartment.

| Height - 1780mm* | | | |
|------------------|----------|--|--|
| Width mm | Depth mm | | |
| 305 | 305 | | |
| 305 | 380 | | |
| 305 | 460 | | |
| 380 | 380 | | |
| 380 | 460 | | |
| 460 | 460 | | |



3 compartment

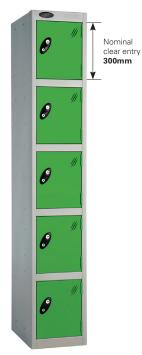
| Height - 1780mm* | | | | |
|------------------|----------|--|--|--|
| Width mm | Depth mm | | | |
| 305 | 305 | | | |
| 305 | 380 | | | |
| 305 | 460 | | | |
| 380 | 380 | | | |
| 380 | 460 | | | |
| 460 | 460 | | | |



4 compartment


| Height - 1780mm* | | | | |
|------------------|----------|--|--|--|
| Width mm | Depth mm | | | |
| 305 | 305 | | | |
| 305 | 380 | | | |
| 305 | 460 | | | |
| 380 | 380 | | | |
| 380 | 460 | | | |
| 460 | 460 | | | |

* Height rises with sloping top



5 compartment

| Height - 1780mm* | | | | |
|------------------|----------|--|--|--|
| Width mm | Depth mm | | | |
| 305 | 305 | | | |
| 305 | 380 | | | |
| 305 | 460 | | | |
| 380 | 380 | | | |
| 380 | 460 | | | |



6 compartment

| Height - 1780mm* | | | | | |
|-------------------|-----|--|--|--|--|
| Width mm Depth mm | | | | | |
| 305 | 460 | | | | |



8 compartment

| Height - 1780mm* | | | |
|------------------|----------|--|--|
| Width mm | Depth mm | | |
| 305 | 460 | | |



10 compartment

| Height - 1780mm* | | | | |
|------------------|----------|--|--|--|
| Width mm | Depth mm | | | |
| 380 | 460 | | | |



15 compartment

| Height - 1780mm* | | | | |
|------------------|----------|--|--|--|
| Width mm | Depth mm | | | |
| 380 | 460 | | | |

Accessories & colours

Accessories



| Sloping top height | | | |
|--------------------|-------------------|--|--|
| Locker depth | Additional height | | |
| 300 | 125 | | |
| 305 | 127 | | |
| 380 | 158 | | |
| 450 | 187 | | |
| 460 | 189 | | |

Sloping tops are essential in hygiene sensitive locations (such as hospitals and the food industry). The slope prevents items and litter being left on locker tops and makes cleaning easier. Sloping Tops have a 22° upward slope from front to back which will add height to your locker. This varies according to the locker depth.



Lockers are often used in areas where floors need frequent cleaning. Locker stands provide maximum floor access raising lockers 150mm off the floor.



Two hardwood slats and metal framework form a bench seat in front of the locker, allowing full access to the locker.

Units are 400mm high and come complete with adjustable feet.

Also available;

- Double coat hook
- Hanging rail
- Captive coat hanger







Colour Options



ActiveCoat antimicrobial technology is incorporated into all our cupboards at the time of manufacture, offering constant protection against a wide range of bacteria.

Body colour range

Choice of 3 body









Standard door colour range

Choice of 7 door colours.



(similar to RAL 5019)



(RAL 6018)



Yellow (similar to RAL 1004)



White

(RAL 9016)



Autumn door colour range

Choice of 5 door colours.





(RAL 5024)



(RAL 6021)





(RAL 4008)

Please note that due to printing restrictions colours represented may differ from original product. We recommend you request a colour swatch before ordering.

Lock Options

*Included in locker price. Request lock type at time of ordering.



Type A - Probe cam lock*

Even the standard lock has a micro sprung 10 disc lock featuring a massive 2000 serial combinations- all exclusive to Probe. Two keys are included with each standard lock.



Type P – Re-programmable combination lock

User Re-programmable

An effective 4 digit code combination lock with 10,000 possible combinations, making losing keys a thing of the past.

Suitable for multi user applications. Master override key sold separately.



Type K-W Type K-B

Mechanical reprogrammable lock with 10.000 combinations

These locks are easy to use and features a master key override (supplied separately). Available in black or white finish



Type H (£1) – Dual coin/token return/retain

These locks are available with coin denominations \pounds/\mathfrak{C} or tokens, for either return or retain.



Type B - Hasp & staple*

Attractive design allowing easy use of padlock fitting. Shank diameter maximum 7mm and minimum 5mm. Padlock sold separately.





Type GM – Gemini 2700 mechanical combination lock

This small and innovative lock is available in both flush and surface mount and in a silver or black finish. Master override key sold separately.

Can be used vertically

Subject to minimum order quantity. Specify when ordering.





Type L – Digital combination lock 40,000 combinations

Simple to program battery operated lock which can last up to 50,000 operations before needing changing. Emergency access using service key.

Single user supplied as standard but multi-user option is available (specify when ordering)





Type SPU - Public Type SPR - Private

Public multi-user auto scramble combination lock

Automatically scrambles to 0000 when opened. Has 999 highly secure combinations available - no batteries needed. It has a metal matte black shell and has a master key override (supplied separately) for code finding and lock resetting.



Type C – Redial pin lock 10,000 combinations

This Radial Pin Lock is designed for greater levels of security. Two keys are included with each lock.





Type GM – Gemini 3700 digital combination lock

This small and innovative lock is available in both flush and surface mount and in a silver or black finish. Master override key sold separately.

Can be used vertically

Subject to minimum order quantity. Specify when ordering.





Type N - Nimbus RFID lock

The Nimbus RFID digital lock provides contactless locking and is compatible with RFID standards and incorporates a membrane touchpad for ease of programming. The keypad can also be used to override the lock when required.

Locker weights

Weights allows for Cam Lock and Hasp and Staple locks only.

Full height lockers - 1780mm high

| SINGLE Compartment | | Single | Nest of 2 | Nest of 3 |
|--------------------|----------|-----------|-----------|-----------|
| Width mm | Depth mm | Weight Kg | Weight Kg | Weight Kg |
| 305 | 305 | 21 | 39 | 57 |
| 305 | 380 | 23 | 42 | 61 |
| 305 | 460 | 25 | 45 | 65 |
| 380 | 380 | 25 | 46 | 67 |
| 380 | 460 | 28 | 51 | 74 |
| 460 | 460 | 30 | 55 | N/A |

| THREE Compartment | | Single | Nest of 2 | Nest of 3 |
|-------------------|----------|-----------|-----------|-----------|
| Width mm | Depth mm | Weight Kg | Weight Kg | Weight Kg |
| 305 | 305 | 25 | 47 | 69 |
| 305 | 380 | 27 | 50 | 73 |
| 305 | 460 | 29 | 53 | 77 |
| 380 | 380 | 28 | 52 | 75 |
| 380 | 460 | 31 | 57 | 79 |
| 460 | 460 | 33 | 59 | N/A |

| FIVE Com | FIVE Compartment | | Nest of 2 | Nest of 3 |
|----------|------------------|-----------|-----------|-----------|
| Width mm | Depth mm | Weight Kg | Weight Kg | Weight Kg |
| 305 | 305 | 23 | 42 | 63 |
| 305 | 380 | 26 | 48 | 70 |
| 305 | 460 | 29 | 53 | 77 |
| 380 | 380 | 28 | 50 | 74 |
| 380 | 460 | 30 | 54 | 79 |
| 460 | 460 | 32 | 58 | N/A |

| EIGHT Compartment | | Single | Nest of 2 | Nest of 3 |
|-------------------|----------|-----------|-----------|-----------|
| Width mm | Depth mm | Weight Kg | Weight Kg | Weight Kg |
| 305 | 460 | 27 | 59 | 71 |

| FIFTEEN Compartment | | Single | Nest of 2 | Nest of 3 |
|---------------------|----------|-----------|-----------|-----------|
| Width mm | Depth mm | Weight Kg | Weight Kg | Weight Kg |
| 305 | 460 | 27 | 49 | 71 |

| TWO Compartment | | Single | Nest of 2 | Nest of 3 | |
|-----------------|----------|-----------|-----------|-----------|--|
| Width mm | Depth mm | Weight Kg | Weight Kg | Weight Kg | |
| 305 | 305 | 21 | 40 | 59 | |
| 305 | 380 | 24 | 43 | 62 | |
| 305 | 460 | 26 | 46 | 66 | |
| 380 | 380 | 25 | 46 | 67 | |
| 380 | 460 | 28 | 51 | 74 | |
| 460 | 460 | 31 | 56 | N/A | |

| FOUR Compartment | | Single | Nest of 2 | Nest of 3 |
|------------------|----------|-----------|-----------|-----------|
| Width mm | Depth mm | Weight Kg | Weight Kg | Weight Kg |
| 305 | 305 | 22 | 41 | 60 |
| 305 | 380 | 25 | 46 | 67 |
| 305 | 460 | 27 | 49 | 71 |
| 380 | 380 | 28 | 52 | 76 |
| 380 | 460 | 31 | 58 | 81 |
| 460 | 460 | 34 | 63 | N/A |

| SIX Compartment | | Single | Nest of 2 | Nest of 3 |
|-----------------|----------|-----------|-----------|-----------|
| Width mm | Depth mm | Weight Kg | Weight Kg | Weight Kg |
| 305 | 305 | 24 | 45 | 66 |
| 305 | 380 | 27 | 50 | 73 |
| 305 | 460 | 30 | 55 | 80 |
| 380 | 380 | 31 | 58 | 85 |
| 380 | 460 | 34 | 69 | 104 |

| TEN Compartment | | Single | Nest of 2 | Nest of 3 |
|-----------------|----------|-----------|-----------|-----------|
| Width mm | Depth mm | Weight Kg | Weight Kg | Weight Kg |
| 305 | 460 | 27 | 49 | 71 |

Half height lockers - 896mm high

| SINGLE Compartment | | Single | Nest of 2 | Nest of 3 |
|--------------------|----------|-----------|-----------|-----------|
| Width mm | Depth mm | Weight Kg | Weight Kg | Weight Kg |
| 300 | 300 | 11 | 22 | 33 |
| 300 | 450 | 13 | 26 | 39 |
| | | | | |

| TWO Compartment | | Single | Nest of 2 | Nest of 3 |
|-----------------|----------|-----------|-----------|-----------|
| Width mm | Depth mm | Weight Kg | Weight Kg | Weight Kg |
| 300 | 300 | 12 | 23 | 34 |
| 300 | 450 | 14 | 27 | 40 |

| THREE Compartment | | Single | Nest of 2 | Nest of 3 |
|-------------------|----------|-----------|-----------|-----------|
| Width mm | Depth mm | Weight Kg | Weight Kg | Weight Kg |
| 300 | 300 | 13 | 24 | 35 |
| 300 | 450 | 15 | 28 | 41 |

Low lockers - 1243mm high

| SINGLE Compartment | | Single | Nest of 2 | Nest of 3 |
|--------------------|----------|-----------|-----------|-----------|
| Width mm | Depth mm | Weight Kg | Weight Kg | Weight Kg |
| 300 | 300 | 11 | 21 | 30 |
| 300 | 450 | 13 | 25 | 34 |

| TWO Compartment | | Single | Nest of 2 | Nest of 3 |
|-----------------|----------|-----------|-----------|-----------|
| Width mm | Depth mm | Weight Kg | Weight Kg | Weight Kg |
| 300 | 300 | 13 | 25 | 34 |
| 300 | 450 | 15 | 29 | 43 |

| THREE Compartment | | Single | Nest of 2 | Nest of 3 |
|-------------------|----------|-----------|-----------|-----------|
| Width mm | Depth mm | Weight Kg | Weight Kg | Weight Kg |
| 300 | 300 | 15 | 28 | 41 |
| 300 | 450 | 17 | 32 | 47 |

Three quarter height locker - 1350mm high

| Three Compartment | | Single | Nest of 2 | Nest of 3 |
|-------------------|----------|-----------|-----------|-----------|
| Width mm | Depth mm | Weight Kg | Weight Kg | Weight Kg |
| 305 | 305 | 11 | 22 | 33 |
| 305 | 460 | 13 | 26 | 39 |





01924 240291

sales@3dlockers.co.uk